



Questions about cancer services

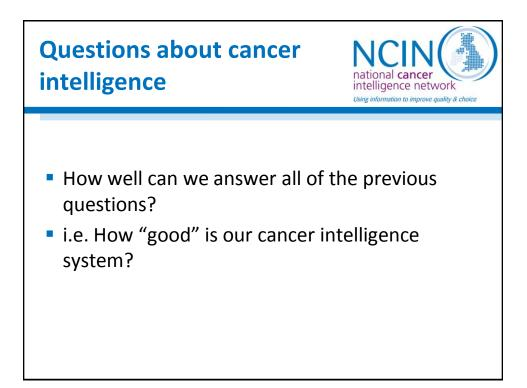


- Public/policymakers:
 - How "good" are cancer services/outcomes in England/UK compared with those elsewhere
 - Is the NHS as a whole working well (and if not, why not?)
 - Are outcomes improving?
- Patient/carers
 - How "good" are local cancer services?
 - Where should I go for treatment?
- Commissioners
 - How "good" are the services I am commissioning? (primary, secondary and tertiary)
 - Am I getting value for money?
- Clinicians/providers
 - Are the services we are delivering up to scratch?
 - If not, how could they be improved?

What do we mean by good?



- Are services:
 - Safe? (Might I be killed or suffer damage?)
 - Effective? (How likely am I to survive? Will I have a good quality of life?)
 - Caring? (Will I be treated with dignity, respect and compassion?)
 - Well led? (Leadership? Are systems and processes in place to optimise treatment and care?)
 - Responsive? (How convenient are the services provided?)
- Most patients are likely to want all of these aspects of care to be "excellent" or at least average or above.



Sources of routine cancer intelligence available nationally



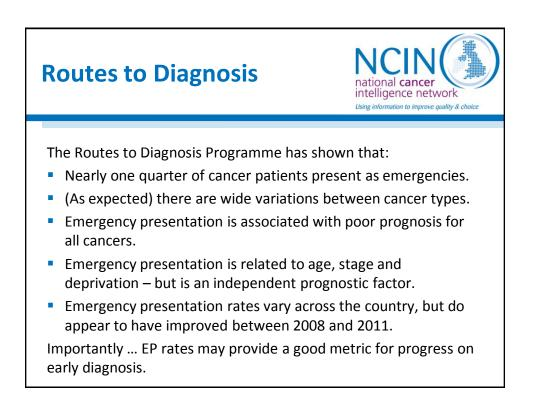
	Pre 2000	2013	"Soon"
Cancer registries/ONS (incidence, survival)	✓	$\checkmark\checkmark$	$\checkmark \checkmark \checkmark$
Cancer screening	✓	✓	✓
Cancer waiting times	×	✓	✓
Hospital activity (HES)	×	✓	✓
Primary care	Partial	Partial	✓
Radiotherapy	×	✓	✓
Chemotherapy	×	×	✓
Surgery	×	√*	✓
Imaging	×	✓	$\checkmark\checkmark$
Pathology	Partial	✓	✓
Clinical information (MDTs)	×	✓	✓
National Clinical Audits	×	Some	More
Peer review assessments	×	✓	✓
Patient experience surveys	×	✓	✓
PROMs (Quality of life)	×	Partial	More

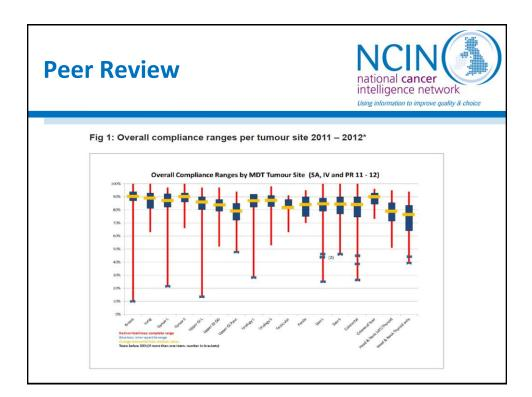
What is good about cancer intelligence in England?

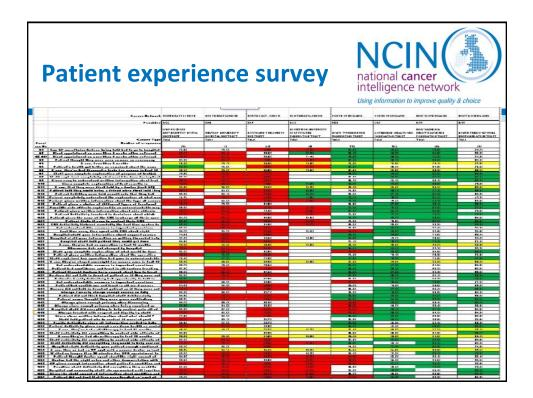


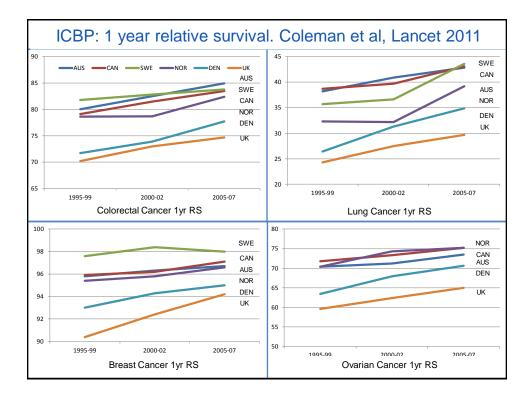
- We collect data on all (or almost all) cancer patients. Many countries do not have comprehensive cancer registration.
- Registries are adopting standardised approaches, using multiple data feeds


 so registration is faster and is missing fewer cases (ENCORE).
- We are able to link major datasets to look across the care pathway (e.g. Routes to Diagnosis and Routes from Diagnosis – NCIN).
- The combination of registry, peer review, patient survey, clinical audit and other data is giving us a much fuller picture of patient care and outcomes.
- We are working well with 5 other countries to compare services and outcomes (ICBP)














sted	national cancer intelligence network Using information to improve quality
inspection report: Modbury Primary School, 24–25 April 2012	4 of 1:
Inspection grades: 1 is outstanding, 2 is good, 3 is sa	tisfactory, and 4 is inadequate
Please turn to the glossary for a description of the g	ades and inspection terms
	ades and inspection terms
Please turn to the glossary for a description of the gr	· · ·
Please turn to the glossary for a description of the gr Inspection judgements Overall effectiveness	3
Please turn to the glossary for a description of the gr Inspection judgements Overall effectiveness Achievement of pupils	3

niversity ratings								national cancer intelligence netw Using information to improve qu					
	Rank 2012	University		ntry Idards	Stud Satisfa			earch sment		iduate spects		erall core	
1	1	<u>Cambridge</u>	593		4.2		2.98		84.4		1000		
2	4	London School of Economics	526		4.0		2.96		87.8		996		
3	2	<u>Oxford</u>	572		4.2		2.96		79.8		995		
4	3	Imperial College London	553		3.9		2.94		87.1		959		
5	5	Durham	501		4.1		2.72		78.5		912		
6	6	St Andrews	515		4.2		2.72		74.1		855		
6	8	<u>Warwick</u>	496		4.0		2.80		77.6		855		
8	7	<u>University</u> <u>College London</u>	495		4.0		2.84		79.9		847		
9	9	Lancaster	409		4.0		2.71		73.6		841		
10	10	Bath	457		4.1		2.71		79.1		824		



